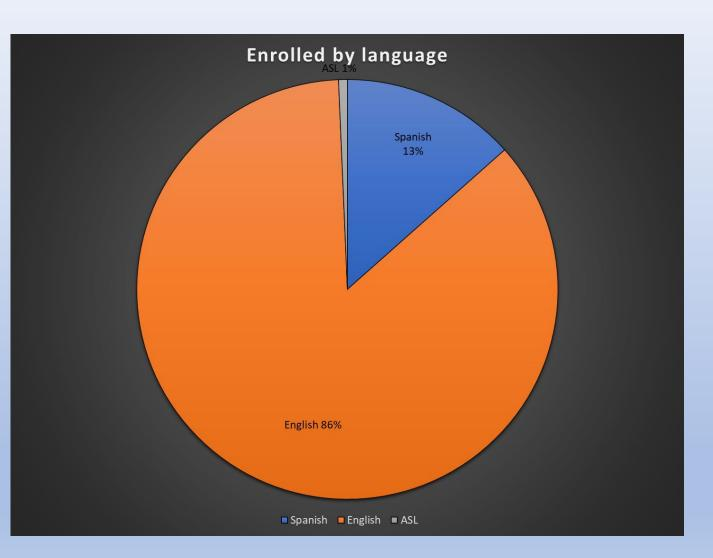
### SDAC -SDP Demographics 01.08.2024

Presented By Adriana Antonio and Chloe Hayes



SDP Enrolled by Language as of 01.08.24

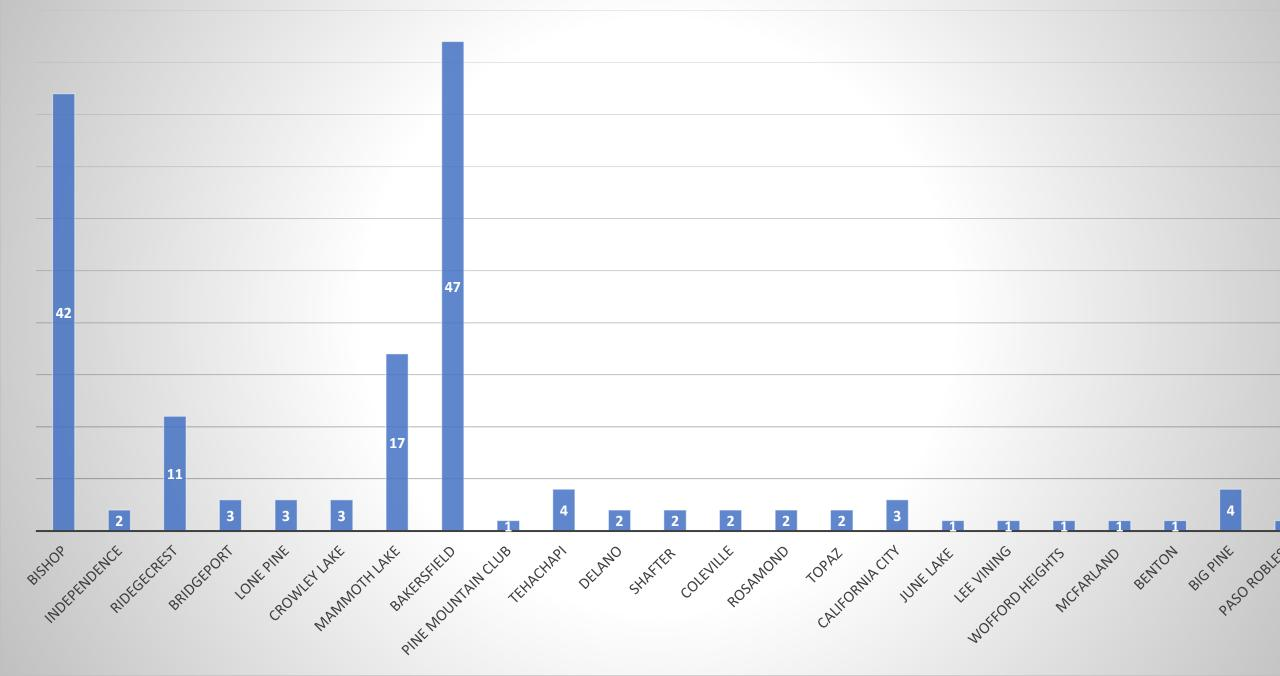
- Total number enrolled in SDP 156
- \*English/132
- \*Spanish /23
- \*ASL/1



## SDP Enrolled by Ethnicity as of 1.08.24

M Othe Other 1 White/81 2% Native American/9 African An. White Spanish/Latin/39 10% African American/15 Native Amercian Filipino/4 ■ Spanish/Latin Multi-Cultural/3 African American White Other Asian/2 Filipino 52% Spanish/Latin Other/3 Multi-Cultural 25% Other-Asian Other Native Amercian 6%

#### SDP Participants Enrolled by Location as of 01.08.24

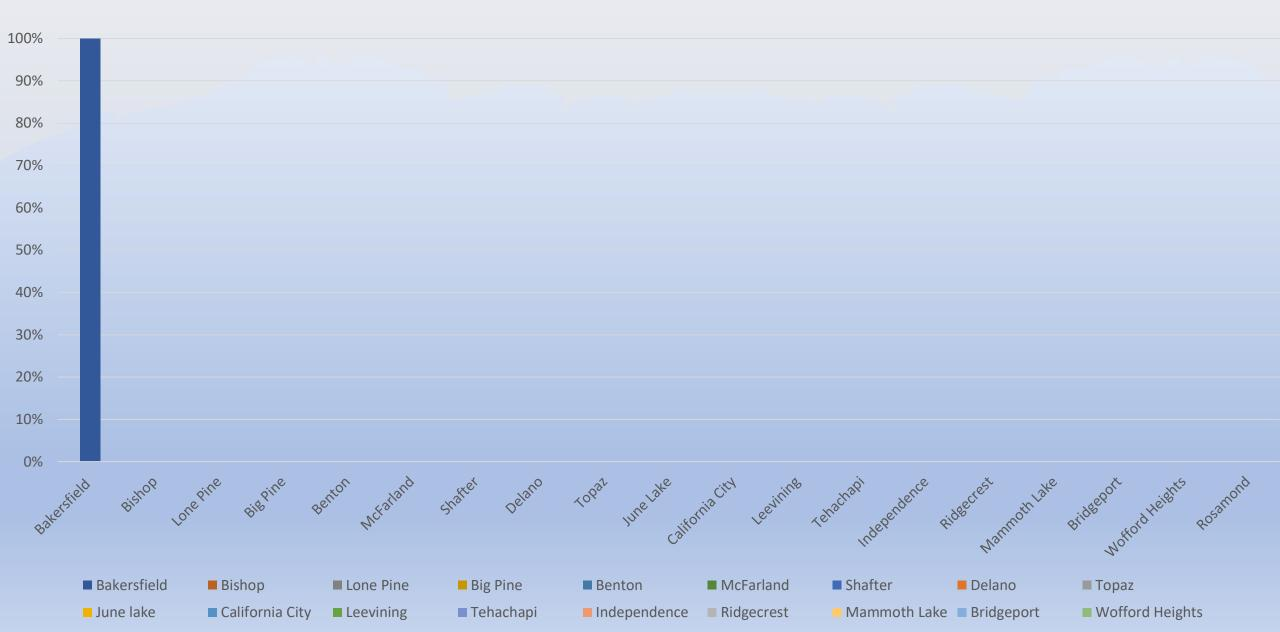




#### SDP Participant -Spanish Speaking by location as of 1.08.24




## ASL-SDP Participant by Location as of 1.08.24



# SDP Caregiver Spanish Speaking by location as of 1.08.24

**Caregiver Data of SDP Participants** 



## SDP Caregiver -English Speaking by Location as of 1.08.24

